


# Talent Insights® **ENGAGEMENT REPORT**

#### QUICK START USER GUIDE

Welcome to the Talent Insights - Engagement quick start user guide. The intent of this guide is to provide pertinent details about the report to make it easier to use. This guide outlines the structure of the Engagement report and highlights key sections of which you will want to be aware.



#### **SECTION 1**

# Table of Contents, Where Engagement Begins


- On the table of contents page, you can click the page title (digitally) and will automatically go to that page. Clicking the diamond in the upper left will return you to the table of contents.
- Where engagement begins tells the high-level story of how and why the participant engages well in some circumstances and not so well in others. This section contains both DISC and 12 Driving Forces®, setting the scene for the remainder of the report to explore.
- Previous reports separated General Characteristics statements into separate areas of focus by paragraph. This more streamlined report focuses all statements on the topic of engagement, regardless of the paragraph positioning.

For more information:
Select, Assess & Train
Tel: 919-787-8395
info@selectassesstrain.com



# **Talent Insights® ENGAGEMENT REPORT**

#### QUICK START USER GUIDE



### **SECTION 2**

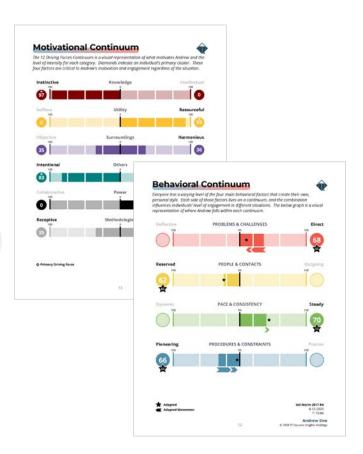
Keys to Engagement, Plan for Communication, Environment for Peak Productivity, Tips for Effective Teamwork, Clue for Avoiding Time Traps, Point-Out the Perspectives, Identify the Obstacles

- Section two contains the depth of the report.
   Each section identifies the participant's behavioral style or Driving Force through a different filter.
- The introductions to each portion offer anecdotal remarks that define the purpose of each page.
- The included sections have either action items, reflection questions or tips, posted as "Act", "Reflect", "Tip" as a means of further self-discovery on each of the topics.



# **Talent Insights® ENGAGEMENT REPORT**

## QUICK START USER GUIDE



#### **SECTION 3**

#### DISC Continuum, Vertical DISC Graph, 12 Driving Forces Graph

- This section contains the DISC and 12 Driving Forces Graph pages. Each page is a visual representation of the participant's How and Why statements provided in section 2.
- The engagement report also contains the premier of the DISC Continuum graph, offering a more accurate picture of the strong effects that the (previous) low sides of DISC convey. Remember: A person's primary or secondary factor can be on either side of the energy line.