




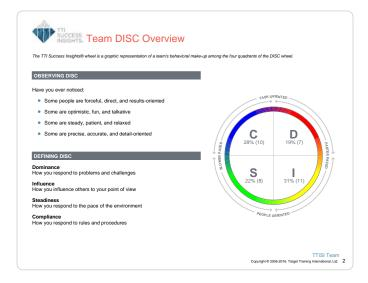
# Enhanced Behavioral Team Report QUICK START USER GUIDE

Welcome to the enhanced behavioral team report user guide. This guide outlines the structure of the enhanced behavioral team report. The intent of this guide is to provide enough detail to arm you with information to take the enhanced behavioral team report to your clients. **Note: Certified Professional Behavioral Analysts will derive the most value from the information organized here.** 



## **SECTION 1 - Introduction**

- Identifies the benefits of the report
- Includes the data of all the individuals listed under "team members"

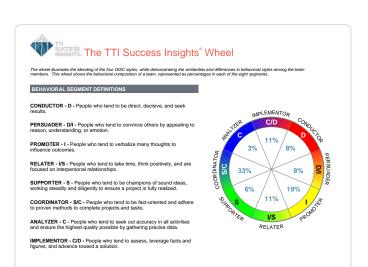


## **SECTION 2 - Overview**

- Provides basic information about DISC; helpful for those who haven't seen their personal DISC scores
- The wheel shows the percentage composition based on the four behavioral styles
- Sum up the percentages by left, right, top and bottom to add insights for the team




# TTI SUCCESS INSIGHTS® Enhanced Behavioral Team Report



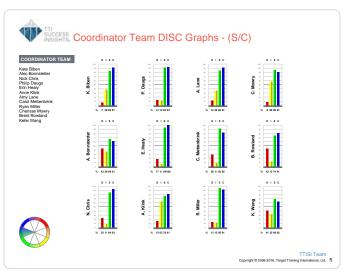
## **SECTION 3 - TTI Success Insights Wheel**

- Defines the eight segments within the DISC framework
- Showcases team percentage by segment



## **SECTION 4A - Segment Team Characteristics**

- One page for each of the eight segments
- Segments are ordered from highest percentage to lowest percentage of the team
- Segments with no team members will show at the end of the section




## **SECTION 4B - Individual Graphs by Segment**

- Follows each segment characteristic page
- Graphs are organized by last name
- Focus on the varying patterns within a segment

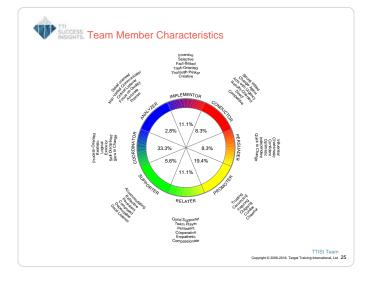


# TTI SUCCESS INSIGHTS® Enhanced Behavioral Team Report



## **SECTION 5 - Matrix**

- Defines each segment, examines team composition, identifies characteristics, describes ideal environment, and shares words that don't work
- Segments are set side-by-side to the opposing behavioral style

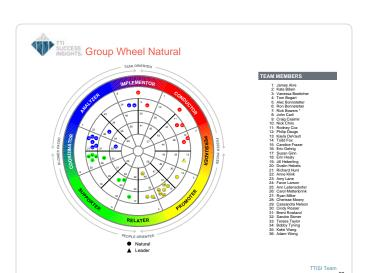


#### **SECTION 5 Alternative - Wheels**

- Alternative to matrices to show definitions team composition, characteristics, ideal environment and words that don't work
- Segments are set opposite the opposing behavioral style
- A team list will not be produced for this particular section

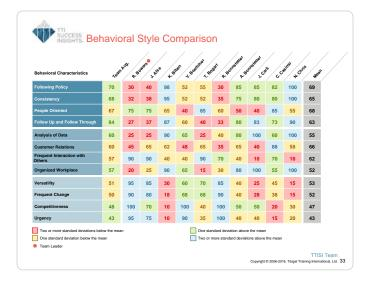


# TTI SUCCESS INSIGHTS® Enhanced Behavioral Team Report



## **SECTION 6 - Group Wheel**

- Features three wheels: natural, adapted, and migrated styles.
- Leaders are identified with an asterisk in the list and a triangle on the wheel



# **SECTION 7 - Behavioral Hierarchy Table**

- Contains definitions of behavioral hierarchy definitions and brief education on the bell curve
- Hierarchy is separated into thirds based on team average
- Results are color coded to drive insights

For more detailed information about the report, please contact:

Select, Assess & Train 919-787-8395 // info@selectassesstrain.com